## Chinlingo Chinese 1 on 1 live course

Lesson 1 Hello Nǐ hǎo 你好 Hello

## Instructions



- Pinyin: Initial(1), simple finals&compound finals (1)
- New Words:
- Texts&Expression: Saying Hello
- Exercises

#### 课堂用语 Classroom Expressions

上课。

Shàng kè

class begins.

下课。

Xià kè

Class is over.

请跟我读。

Qing gēn wò dú  $_{\circ}$ 

Please read after me.

#### What is Chinese language?

Chinese is written in characters rather than letters, but we use *Pinyin* to help us to pronounce the characters.



#### Is Chinese really hard to learn?

How many pronunciations of English?

English: many

Chinese: 399 \* 4 < 1300

meaning & grammar:

English: 16 tense forms: v.ed, v.ing ,have been

number: n.+s

person: am, are, is

case: I/me, he/him, she/her...

Chinese: lacks of morphological changes in

person, tense, gender, number, and case



#### Is Chinese really hard to learn?

**Word Forms** 

VS Logic word meaning and order

English

go went gone -3
Spanish: ir (to go)
voy vas va vamos vais van -6

Chinese: 去 - 1

I am eating, you are eating, he is eating。
 我在吃,你在吃,他在吃。
 I have eaten 2 apples
 我吃了2个苹果。



Hànyǔ pīnyīn de shēngmǔ hé yùnmǔ

1. 汉语拼音的 声 母 和韵母(1) Initials and Finals of Chinese Pinyin(1)

	声母 Ini	tials(1)	
b	р	m	f
d	t	n	- 1
g	k	h	
j	q	X	

Hànyǔ pīnyīn de shēngmǔ hé yùnmǔ

1. 汉语拼音的 声母 和韵母(1)Initials and Finals of Chinese Pinyin(1)



Hàn yử de shēng diào (sì shēng)

#### 2. 汉语的 声调(四声)Tones(Four Tones)



Hànyǔ de yīnjié

#### 3. 汉语的音节 Chinese Syllables

汉语的音节 Syllable	声母 Initial	韵母 Final	声调 Tone
māo (猫, cat)	m	ao	_
yú (鱼,fish)		ü	,
jiě (姐, elder sisiter)	j	ie	~
èr ( <u></u> , two)		er	•

#### •Read the syllables aloud and pay attention to the tones

ā	ά	ă	à
ō	ó	ŏ	ò
ē	é	ě	è
ī	í	ĭ	ì
ū	ú	ŭ	ù
ü	ű	ù	ů


• Look at the pictures and read the monosyllabic words aloud







wŭ



yú



ěr



bĭ



māo



dăo



huā



jī



qī



xié



xuě

Look at the pictures and read the disyllabic words aloud



Kā fēi



Kě lè



Kǎo yā



Huŏ guō



Dì tú



Fēi jī



Máo bǐ




Ĕr jī

Liănggè san shēng yīnjié de lián dú biàn diào

#### 4. 两个三声 音节的连读 变调 Tone Sandhi: 3rd tone +3rd tone

V	+ 🗸 —	<b>&gt;</b> /	+ 🔻
nǐ (你)	hǎo(好)	ní	hǎo
kě (可)	yǐ(以)	ké	yĭ
fǔ (辅)	dǎo(导)	fú	dăo

• Read the following words aloud and pay attention to the change in the tone of the 3<sup>rd</sup> tone syllables



#### 生词New Words

你 nǐ

好

hǎo good, well

\*您

nín you (in polite form)

you

你们

nimen you(pl.)

对不起

duìbuqi sorry

没关系

méiguānxi It is all right

nǐ hǎo

A:你好!

nǐ hǎo

B:你好!



Nĭn hǎo!

A:您 好!

Nǐ men hǎo!

B:你 们 好!



Duì bù qǐ!

A:对不起!

Méi guān xi!

B:没 关 系!



zàoshanghǎo

早上好

xiàwŭhăo

下午好

wănshànghǎo

晚 上好







## 课堂活动Class Activities

- Read and guess.
- Guess the words meaning according to the Chinese Pinyin.

#### For example:

bèi kè hàn mǔ hā lì bō tè Hàn bǎo bāo

Mài dāng láo ā dí dá sī Nài kè

## 课堂活动

- Read and guess.
- Guess the words meaning according to the Chinese Pinyin.

Hā lì

Bèi kè hànmǔ 贝克 汉姆

Mài dāng láo 麦当劳



ā dí dá sī 阿迪达斯

哈利·波特

bō tè





Nài kè 耐克

汉堡包







## 汉字(characters)



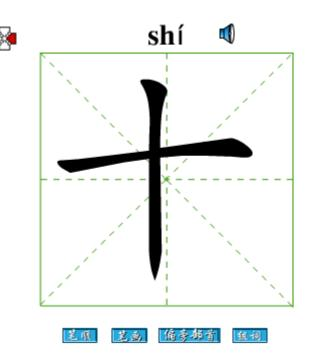
#### 汉字 Character

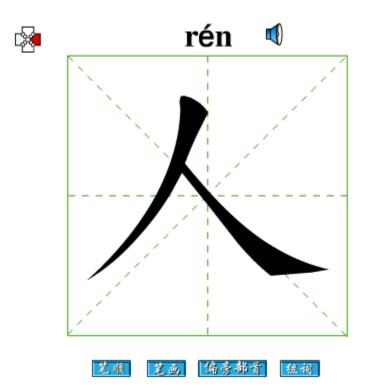
#### Stroke—Radical-Character

Basic strokes



#### 汉字 Character








#### 汉字 Character





EXIT













#### 文化角Culture corner

· 做揖(zuò yī)Greeting

Say hello, Show your politeness and respect.

Men: Left hand on the top

right hand on the bottom

Women: right — top

Left—bottom

Kungfu Master







# Thank you

